# Voter Data and List Building in VAN

**Martin Bergstrom** 

### **Purpose**

- 1) Discuss Voter Data available in VAN
  - a) The Democratic Data Ecosystem
  - b) Voter records in VAN
  - c) Life Cycle of the Ecoystem
- 2) Use voter data to create lists for a variety of purposes
- 3) VAN Access and Resources



#### **Who Can Access VAN?**

- Democratic candidates and their campaigns
  - Fill out the form at <u>midems.co/van</u>
- Chartered MDP Clubs, Caucuses, and local Parties
  - The CHAIR of the group can send us an email at van@michigandems.com to get started if your group does not already have a VAN committee



	MÎ\$DEMS
Mich	nigan VAN Access for Candidates
City Comr	owerful resource for running successful field campaigns here in Michigan, from nission to U.S. President. Tools for analysis, targeting, and voter outreach are at r-tips with a powerful voter database designed for progressive campaigns.
no matter	to make VAN available and accessible to all Democratic campaigns in Michigan, what office you are running for. The following questions will help us get you set AN quickly so you can start campaigning.
access to	is only for candidate VAN access. If you are not a candidate, but are requesting a County Party, Club, or Caucus VAN committee, please reach out to aigandems.com
* Required	
Email ad	dress *
Your emai	

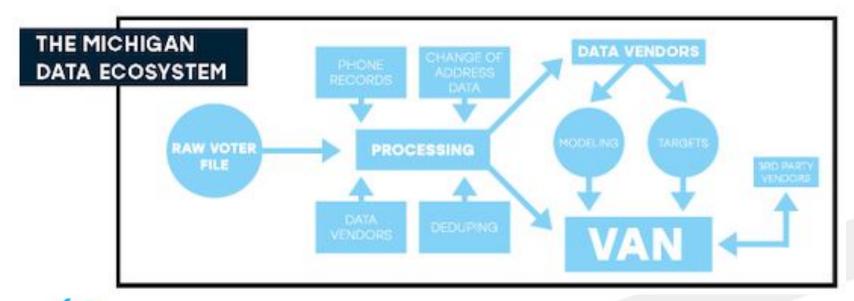
# 1) Voter Data in VAN

### Data in VAN comes from 4 principal sources

- 1) Michigan Voter File
- 2) Commercial Datasets
- 3) Supplemental Analytics
- 4) User Input

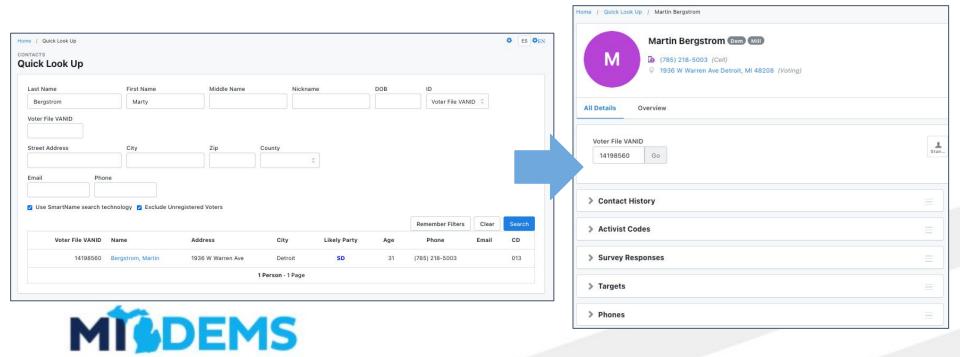


### Briefly, how all that ends up in VAN

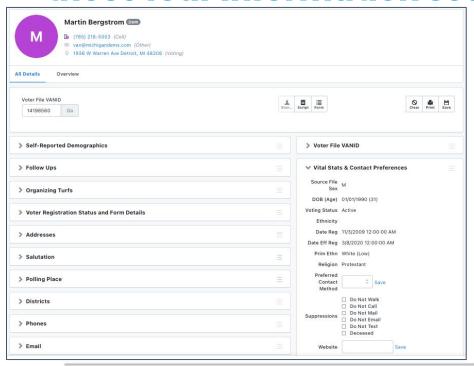




### Looking Up Individual Voter Records in VAN



# Each voter record represents a combination of those four information sources



Voter Registration History	Assistant Name	Save
Activist Codes	> Likely Party	
Survey Responses	> Also at Primary Address	
Contact History	> Program Type	
Early Voting	✓ Actions	
Voting History		☑ Save All
Robocalls		Save Page Layout
Notes		
Tags		
Scores		
> Targets		
Relationships		

# Voters are not static--they move through the data ecosystem based on your work



#### **Data**

- District
- Contact Information
- Targets



#### Field Outcome

- Canvass Result
- Survey Responses
- Voter Actions



#### **Field Operation**

- Door-to-Door Canvass
- Phone Call
- Text

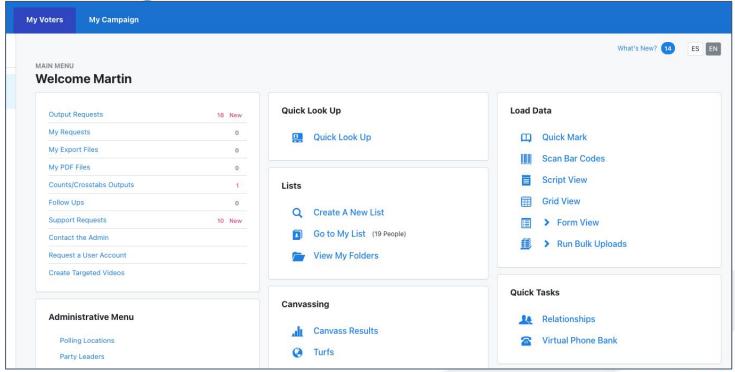
# You can do a lot from just an individual voter record

- 1) Add or update contact information
- 2) Create new survey responses
- 3) Mark Activist Codes
- 4) Apply Suppressions



# 2) Creating Lists

# Create a list is how we build a list of voters to reach out to for a given field action



### First, define the desired outcome

- "We want to find potential candidates for precinct delegate"
- "We want to grow our County Party membership"
- "We want to engage with Democratic voters and find out what issues they care about"
- "We want to persuade voters who might be on the fence to support our candidate"
- "We want to turn Democratic voters out to vote during the election."



### Decide who to target

- Recent Volunteers
- Recent Volunteers + Volunteer Yes
- Democratic Voters we haven't spoken to recently
- Likely persuadable voters or soft Democratic voters who we haven't spoken to yet
- Democrats or likely Democrats who might need a reminder to vote



# All that same data we looked at for individual voters is available in Create a List

#### **Geographic Info**

- District
- Address
- Address type

#### **Demographic Info**

- Age
- Gender
- Modelled Ethnicity

#### **Voting History**

- Specific Elections Voted
- Vote Method
- Number of elections voted
- Etc.

#### **User Input Info**

- Survey Responses
- Activist Codes
- Canvass Results
- Phone Numbers

#### **Analytics Info**

- Targets
- Democratic Support
- Volunteer Propensity
- Demographic Modeling



# There are 3 Primary building blocks to creating lists of voters

Add People	+	Adds people with a given set of criteria to your current list.
Remove People		Removes people with a given set of criteria to your current list.
Narrow People		Keeps people in your list who meet a certain criteria.



# Targets should not be static--they should change based on new information.



#### **Data**

- District
- Contact Information
- Targets



#### Field Outcome

- Canvass Result
- Survey Responses
- Voter Actions



#### **Field Operation**

- Door-to-Door Canvass
- Phone Call
- Text

### What support resources exist?

### **Support Channels**

- Your Project 83 Organizer
- Have a question? <u>van@michigandems.com</u>
- Weekly Office Hours
  - Monday 6-7pm EST
  - Thursday 1-2pm EST
- Schedule a 1-1 Training: <u>calendly.com/mivan</u>
- MDP Slack



MICHIGANDEMS.COM

(Links will be shared when we send this slide deck out post training)

#### **VAN Resources**

#### **VAN How-To:**

- VANual: <u>midems.co/vanual</u>
- miniVANual: midems.co/mini-vanual

#### Michigan Specifics:

- Michigan VAN FAQ: midems.co/van-faq
- Monthly VAN webinars: <u>michigandems.com/toolkit</u>
- MI VAN Update Emails

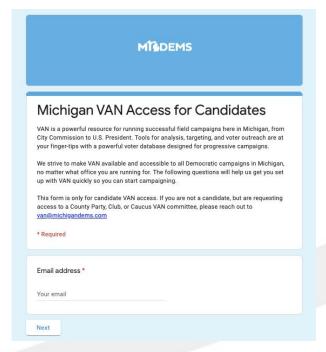


MICHIGANDEMS.COM

(Links will be shared when we send this slide deck out post training)

### **Requesting VAN Access - Candidates**

- Fill out the form at midems.co/van
- We'll follow up with pricing information and other important details





### Requesting VAN Access - MDP Chartered Groups

- The CHAIR of the group can send us an email at van@michigandems.com to get started if your group does not already have a VAN committee
- If you are looking for VAN access through a local group's VAN committee, reach out to the local group directly. All local groups with VAN access can add new user accounts at their own discretion



## Questions?